


# How are you going to control that light?

## PANEL/LAY-IN



# STRIPS/WRAPS



#### WALL SWITCHES



#### **CEILING SENSORS**


All low voltage require power pack.

LINE VOLTAGE; SMALL HAND MOTION	LINE VOLTAGE, WALKING MOTION	LOW VOLTAGE	
CMR 9   B to 15 ft mounting provide 10 to 20 ft radial coverage	$\mathbf{CMR} 10$	CM 9 PP20	

### **DUAL OCCUPANCY DETECTION (PIR & MICROPHONICS)**



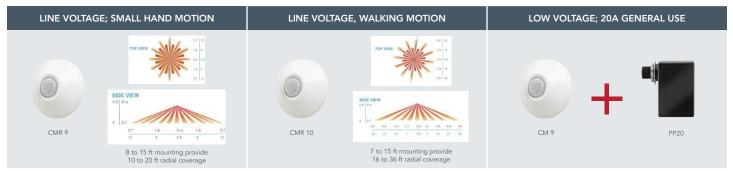
# **WAFERS & DOWNLIGHTS**



#### WALL SWITCHES



#### **CEILING SENSORS**



## **DUAL OCCUPANCY DETECTION (PIR & MICROPHONICS)**

ON/	OFF	LINE VOLTAGE DIMMING, 0-10V	LINE VOLTAGE; SMALL HAND MOTION	LOW VOLTAGE; 20A GENERAL USE
			0	
WSXA PDT WH	WSXA PDT 2P	WSXA MWO PDT D WH	CMR PDT 9	CM PDT 9 PP20 CM PDT 10



# **HIGH BAY FIXTURE & CONTROL**



